NB Private Equity Partners Limited

Investing in private companies to generate long-term growth

Overview

NB Private Equity Partners (NBPE) is a London listed investment company focused on generating attractive long term returns by investing in a portfolio of direct investments in private companies, all hand selected by Neuberger Berman's team of experts.

- Invests alongside top tier private equity managers, in their core areas of expertise
- · Primarily invested in the US, the largest and deepest private equity market
- A focus on companies that are expected to benefit from long term structural growth trends underpinned by a highly selective and responsible investment approach
- Leverages the strength of Neuberger Berman's platform, relationships, deal flow and expertise to access the most attractive investment opportunities

\$27.09 (£19.48)

NAV per share

53%

LTM NAV TR Growth

\$0.72 / 3.5%

LTM Dividends per Share / Dividend yield¹

Overview

Select the best investments available, from premier private equity firms, in their core areas of expertise

90

Portfolio companies; 12 other investments Portfolio - \$1.4bn of value

78%

Fair value of top 50 companies

54

Private equity managers invested alongside

2021 Performance Highlights

Continued strong performance

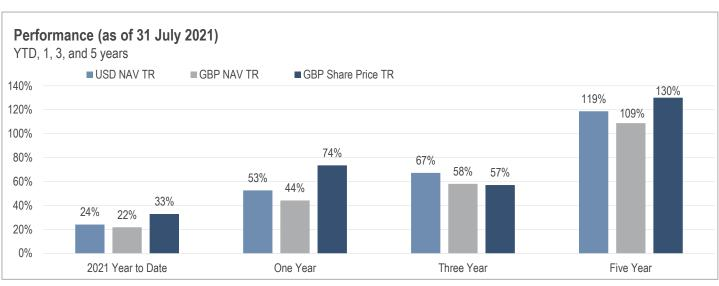
24.0% NAV total return driven by direct equity portfolio

Record level of realisations announced

- \$272m of realisations
- 82% uplift to December 2020
- 3.5x multiple of cost

Strong liquidity position and selective new investments

- \$40m committed to four new investments
- \$332m of available liquidity
- 114% investment level as a % of NAV



^{1.} Based on dividends paid / declared over the last twelve months and the closing share price of £14.90 on 31 July 2021.

Investment Approach: Investing Alongside Top Tier Private Equity Managers

Advantages of NB Private Equity's Investment Approach

- Manager diversification no single manager risk
- Focus on the best opportunities control the investment decision •
- Dynamic can respond to market conditions
 - Fee efficiency single layer of fees

Key Themes

Building a portfolio of companies that are expected to benefit from long term growth trends

NB Private Equity invests in companies that are expected to benefit from key themes, positioning the portfolio for a range of possible macro-economic conditions with a demonstrated ability to perform well in a challenging environment

Long-term Secular Growth Trends

 Target higher growth rates due to long-term trends/ behaviour changes

Businesses with Low Cyclicality

· Characterised by more defensive sectors or end-markets

Key Sectors

Technology

- Significant exposure to software/security
- · Diversified end markets / applications
- Mission-critical applications and sticky customer bases

Industrial Technology

 Broader tech applications including automation, distribution and fulfilment, and optics / sensing technology

Consumer/E-commerce

- Emphasis on e-commerce delivery / models
- Companies with value-add products / services with limited cyclicality and strong brands and competitive positions

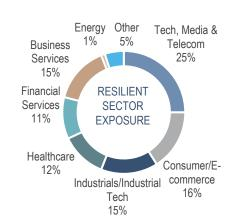
Healthcare Related

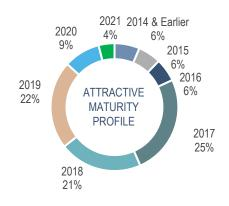
- Devices and healthcare delivery or system improvement
- Favourable sector tailwinds including aging demographics

Portfolio Overview

Investing in buyout investments, with a strong bias towards the US and a focus on resilient sectors







New Investments YTD as of 31 July 2021

• \$40 million committed to four new investments





Undisclosed Consumer Fintech Company



		roracon	,	
Investment	\$12.2m	\$10.0m	\$2.5m	\$15.0m
Description	Provides software solutions to the rental housing industry	Provider of enterprise IT services serving the US government	Financial technology platform providing a range of services	Business platform for app developers
Sector	Software	IT Services	Financial Technology	Software/technology
Sponsor	THOMA BRAVO	VERITAS CAPITAL	Undisclosed	THOMA BRAVO

Realisations YTD as of 31 July 2021

- \$162 million of proceeds received; additional \$110 million of proceeds expected from announced transactions
- Ten full or partial exits and one IPO

















3.5x





82% Total expected Estimated uplift multiple of from December 2020 values invested capital*



Company	Investment Year	Description	Industry	Value (\$ in mn)	% of Fair Value
CONSTELLATION	2019	Provider of vehicle remarketing services	Business Services	\$100.7	7.0%
AutoStore	2019	Leading provider of automation technology	Industrials	\$77.7	5.4%
agil <mark>iti.</mark>	2019	Medical equipment management and services	Healthcare	\$49.0	3.4%
TELXIUS	2017	Telecommunications infrastructure	Communications	\$45.2	3.1%
MHS	2017	Systems and solutions utilised in distribution centres	Industrials	\$44.7	3.1%
//ACTION	2020	European discount retailer	Consumer	\$44.3	3.1%
GFL	2018	Waste management services	Business Services	\$42.8	3.0%
PETSMART Chewy.com	2015	Online and offline pet supplies retailer	Consumer	\$42.1	2.9%
USI	2017	Insurance brokerage and consulting services	Financial Services	\$42.0	2.9%
BeyondTrust	2018	Cyber security and secure access solutions	Technology	\$32.1	2.2%
Total Top 10 Investments				\$520.6	36.1%

NBPE's Manager: Neuberger Berman

NBPE's Approach Leverages the Strength of the Neuberger Berman Platform

Managing Over \$75 billion in Private Equity and Decades of Experience

25+ average years' experience for senior investment professionals and 30+ years in private equity

Deep Resources

190+ team members leveraging the broader Neuberger Berman platform¹

Industry Renowned

A leading global private equity manager²



ESG Integrated

A+ rating by UN PRI for private equity ESG Integration³



Ordinary Shares Key Facts	31 July 2021
Net Assets (\$ in millions)	\$1,267.1
NAV per Share (USD / GBP)	\$27.09 / £19.48
Share Price	£14.90
Discount	(23.5%)
Annual Dividend Yield on Share Price	3.5%
Management Fee	1.5%
Performance fee	7.5%; above a 7.5% hurdle
Ongoing Charges Ratio (2020)	2.2%
Index	FTSE All-Share
Ticker	NBPE
Class A Shares Outstanding	46,761,030
ISIN	GG00B1ZBD492

ZDP Shares Key Facts	2022	2024
Capital Entitlement	126.74p	130.63p
Maturity	30 September 2022	30 October 2024
GRY at Issuance	4.00%	4.25%
Ticker	NBPP	NBPS
ISIN	GG00BD0FRW63	GG00BD96PR19
SEDOL	BD0FRW6	BD96PR1

How to Invest

An investment in NBPE can be made by buying ordinary shares through a broker or financial intermediary.

Ticker: NBPE

More Information

Website: www.nbprivateequitypartners.com

Email: IR_NBPE@nb.com

Summary Balance Sheet

\$ in millions

Total Investments

Credit Facility Drawn

Dividend Payable

Net Asset Value

NAV per Share (\$)

NAV per Share (£)

Available Liquidity

Commitment Coverage*:

Adjusted Unfunded Commitments

Adjusted Commitment Coverage

Dividends Accrued/Paid in Period (\$)

Investment level

Cash

ZDPs

Other

31 July 2021

(Unaudited)

\$1,440.8

114%

31.9

(163.5)

(22.9)

(19.2)

\$1,267.1

\$27.09

£19.48

\$33.7

\$331.9

\$88.4

375%

31 December 2020

(Audited)

\$1,254.6

119%

3.0

(35.0)

(157.0)

(14.0)

\$1,051.7

\$22.49

£16.45

\$27.1

\$268.0

\$97.0

276%

Board of Directors	Investment Manager	Corporate Broker	Corporate Broker	Marketing Advisory
William Maltby (Chairman)	NB Alternatives Advisers LLC	Jefferies International Limited	Stifel Nicolaus Europe Limited	Kepler Partners
Trudi Clark	325 N. St. Paul Street Suite 4900	68 Upper Thames Street	150 Cheapside	9/10 Savile Row
John Falla	Dallas, TX 75201	London, EC4V 3BJ	London, EC2V 6ET	London, W1S 3PF
Louisa Symington-Mills	Email: IR_NBPE@nb.com	Tel: +44 (0) 20 7029 8766	Tel: +44 (0) 20 7710 7600	Tel: +44 (0) 20 3384 8796
Wilken Von Hodenberg	Tel: +1.214.647.9593			
Peter Von Lehe				

IMPORTANT INFORMATION ENDNOTES

- 1. Subject to Neuberger Berman's policies and procedures, including certain information barriers within Neuberger Berman that are designed to prevent the misuse by Neuberger Berman and its personnel of material information regarding issuers of securities that has not been publicly disseminated.
- 2. The Asset Management Awards' judging is undertaken by a group of judges with expertise across the UK institutional and retail asset management spaces. Each judge reviews submitted entry material and then scores the entries out of a total of score of 10 providing their reasoning as to why they have submitted that score. Two judges analyze each category and the firm with the highest overall score wins that category. Votes are verified by Insurance Asset Management's editorial team. NB Private Equity did not pay a fee to participate. Awards and ratings referenced do not reflect the experiences of any Neuberger Berman client and readers should not view such information as representative of any particular client's experience or assume that they will have a similar investment experience as any previous or existing client. Awards and ratings are not indicative of the past or future performance of any Neuberger Berman product or service.
- 3. Awarded by UN-supported Principles for Responsible Investment. Principles for Responsible Investment Scores. PRI grades are based on information reported directly by PRI signatories, of which investment managers totaled 1,924 for 2020, 1,119 for 2019, 1,120 for 2018 and 935 for 2017. All signatories are eligible to participate and must complete a questionnaire to be included. The underlying information submitted by signatories is not audited by the PRI or any other party acting on its behalf. Signatories report on their responsible investment activities by responding to asset-specific modules in the Reporting Framework. Each module houses a variety of indicators that address specific topics of responsible investment. Signatories' answers are then assessed and results are compiled into an Assessment Report. The Assessment Report includes indicator scores, summarizing the individual scores achieved and comparing them to the median; section scores, grouping similar indicator scores together into categories (e.g. policy, assurance, governance) and comparing them to the median; module scores, aggregating all the indicator scores within a module to assign one of six performance bands (from E to A+). Awards and ratings referenced do not reflect the experiences of any Neuberger Berman client and readers should not view such information as representative of any particular client's experience or assume that they will have a similar investment experience as any previous or existing client. Awards and ratings are not indicative of the past or future performance of any Neuberger Berman product or service. Moreover, the underlying information has not been audited by the PRI or any other party acting on its behalf. While every effort has been made to produce a fair representation of performance, no representations or warranties are made as to the accuracy of the information presented, and no responsibility or liability can be accepted for damage caused by use of or reliance on the information contained within this report.

LEGAL DISCLAIMER

THIS DOCUMENT AND ANY PRESENTATION PREPARED IN CONJUNCTION WITH THIS DOCUMENT (AND ANY ACCOMPANYING DOCUMENTS (THE "INVESTOR MATERIALS") HAVE BEEN PREPARED BY NB PRIVATE EQUITY PARTNERS LIMITED ("NBPE") AND NB ALTERNATIVES ADVISERS LLC (THE "INVESTMENT MANAGER"). NO MEMBER OF THE NEUBERGER BERMAN GROUP NOR ANY OF THEIR RESPECTIVE DIRECTORS, OFFICERS, EMPLOYEES, ADVISORS, REPRESENTATIVES, OR OTHER AGENTS MAKES OR HAS BEEN AUTHORISED TO MAKE ANY REPRESENTATION OR WARRANTIES (EXPRESS OR IMPLIED) IN RELATION TO NBPE OR AS TO THE TRUTH, ACCURACY OR COMPLETENESS OF THE INVESTOR MATERIALS, OR ANY OTHER WRITTEN OR ORAL STATEMENT PROVIDED, OR ANY INFORMATION ON WHICH THE INVESTOR MATERIALS IS BASED (INCLUDING, WITHOUT LIMITATION, INFORMATION OBTAINED FROM THIRD PARTIES) OR ANY OTHER INFORMATION OR REPRESENTATIONS SUPPLIED OR MADE IN CONNECTION WITH THE INVESTOR MATERIALS OR AS TO THE REASONABLENESS OF ANY PROJECTIONS WHICH THE INVESTOR MATERIALS CONTAIN. ALL INVESTMENTS ARE SUBJECT TO RISK. PAST PERFORMANCE IS NOT INDICATIVE OF, OR A GUARANTEE OF, FUTURE PERFORMANCE. PROSPECTIVE INVESTORS ARE ADVISED TO SEEK EXPERT LEGAL, FINANCIAL, TAX AND OTHER PROFESSIONAL ADVICE BEFORE MAKING ANY INVESTMENT DECISION. THE VALUE OF INVESTMENTS MAY FLUCTUATE.

THE AFOREMENTIONED PERSONS DISCLAIM ANY AND ALL RESPONSIBILITY AND LIABILITY WHATSOEVER, WHETHER ARISING IN TORT, CONTRACT OR OTHERWISE, FOR ANY ERRORS, OMISSIONS OR INACCURACIES IN SUCH INFORMATION OR OPINIONS OR FOR ANY LOSS, COST OR DAMAGE SUFFERED OR INCURRED HOWSOEVER ARISING, DIRECTLY OR INDIRECTLY, FROM ANY USE OF THE INVESTOR MATERIALS OR THEIR CONTENTS BY THE RECIPIENT OR ANY OTHER PERSON OR OTHERWISE IN CONNECTION WITH THE INVESTOR MATERIALS, PERSONS RECEIVING OR REVIEWING THE INVESTOR MATERIALS MUST MAKE ALL TRADING AND INVESTMENT DECISIONS IN RELIANCE ON THEIR OWN JUDGEMENT. NO STATEMENT IN THE INVESTOR MATERIALS IS INTENDED TO BE NOR MAY BE CONSTRUED AS A PROFIT FORECAST.

THIS INVESTOR MATERIALS DO NOT CONSTITUTE A PROSPECTUS OR OFFERING MEMORANDUM OR AN OFFER IN RESPECT OF ANY SECURITIES AND ARE NOT INTENDED TO PROVIDE THE BASIS FOR ANY DECISION IN RESPECT OF NBPE OR OTHER EVALUATION OF ANY SECURITIES OF NBPE OR ANY OTHER ENTITY AND SHOULD NOT BE CONSIDERED AS A RECOMMENDATION THAT ANY INVESTOR SHOULD SUBSCRIBE FOR OR PURCHASE ANY SUCH SECURITIES OR ENGAGE IN ANY INVESTMENT ACTIVITY (AS DEFINED IN THE FINANCIAL SERVICES AND MARKETS ACT 2000) IN ANY JURISDICTION NOR SHALL THEY, OR ANY PART OF THEM, OR THE FACT OF THEIR DISTRIBUTION IN ANY MANNER WHATSOEVER FORM THE BASIS OF, OR BE RELIED ON IN CONNECTION WITH, ANY CONTRACT OR INVESTMENT DECISION WHATSOEVER, IN ANY JURISDICTION. NEITHER THE ISSUE OF THE INVESTOR MATERIALS NOR ANY PART OF THEIR CONTENTS CONSTITUTES AN OFFER TO SELL OR INVITATION TO PURCHASE ANY SECURITIES OF NBPE OR ANY OTHER ENTITY OR ANY PERSONS HOLDING SECURITIES OF NBPE AND NO INFORMATION SET OUT IN THE INVESTOR MATERIALS OR REFERRED TO IN OTHER WRITTEN OR ORAL INFORMATION IS INTENDED TO FORM THE BASIS OF ANY CONTRACT OF SALE, INVESTMENT DECISION OR ANY DECISION TO PURCHASE ANY SECURITIES REFERRED TO IN IT. THE INVESTOR MATERIALS ARE NOT FOR RELEASE, PUBLICATION OR DISTRIBUTION (DIRECTLY) OR INDIRECTLY) IN OR INTO THE UNITED STATES, CANADA, AUSTRALIA, JAPAN, THE REPUBLIC OF SOUTH AFRICA OR TO ANY "US PERSON" (AS DEFINED IN REGULATION S UNDER THE US SECURITIES ACT OF 1933, AS AMENDED) OR INTO ANY OTHER JURISDICTION WHERE APPLICABLE LAWS PROHIBIT THEIR RELEASE. DISTRIBUTION OR PUBLICATION.

THE INFORMATION CONTAINED IN THE INVESTOR MATERIALS IS GIVEN AS AT THE DATE OF ITS PUBLICATION (UNLESS OTHERWISE MARKED) AND IS SUBJECT TO UPDATING, REVISION AND AMENDMENT. NO RELIANCE MAY BE PLACED FOR ANY PURPOSE WHATSOEVER ON THE INFORMATION OF OPINIONS CONTAINED IN THE INVESTOR MATERIALS OR ON THEIR COMPLETENESS, ACCURACY OR FAIRNESS. THE CONTENTS OF THE INVESTOR MATERIALS HAVE NOT BEEN APPROVED BY ANY COMPETENT REGULATORY OR SUPERVISORY AUTHORITY. THE INVESTOR MATERIALS ARE NOT INTENDED TO BE COMPLETE OR TO CONSTITUTE ALL OF THE INFORMATION NECESSARY TO ADEQUATELY EVALUATE THE CONSEQUENCES OF INVESTING IN NBPE. THE CONTENTS OF THE INVESTOR MATERIALS HAVE NOT BEEN VERIFIED. NEITHER NBPE NOR NEUBERGER BERMAN GIVES ANY UNDERTAKING TO PROVIDE THE RECIPIENT WITH ACCESS TO ANY ADDITIONAL INFORMATION, OR TO UPDATE THE INVESTOR MATERIALS OR ANY ADDITIONAL INFORMATION, OR TO CORRECT ANY INACCURACIES IN THEM WHICH MAY BECOME APPARENT AND THE DISTRIBUTION OF THE INVESTOR MATERIALS SHALL NOT BE DEEMED TO BE ANY FORM OF COMMITMENT ON THE PART OF NBPE, THE INVESTMENT MANAGER OR NEUBERGER BERMAN TO PROCEED WITH ANY TRANSACTION.

THIS INVESTOR MATERIALS MAY CONTAIN CERTAIN FORWARD-LOOKING STATEMENTS. FORWARD-LOOKING STATEMENTS RELATE TO EXPECTATIONS, BELIEFS, PROJECTIONS, FUTURE PLANS AND STRATEGIES, ANTICIPATED EVENTS OR TRENDS AND SIMILAR EXPRESSIONS CONCERNING MATTERS THAT ARE NOT HISTORICAL FACTS. IN SOME CASES, FORWARD-LOOKING STATEMENTS CAN BE IDENTIFIED BY TERMS SUCH AS "ANTICIPATE", BELIEVE", "COULD", "ESTIMATE", "EXPECT", "INTEND", "MAY", "PLAN", "POTENTIAL", "SHOULD", "WILL", AND "WOULD", OR THE NEGATIVE OF THOSE TERMS OR OTHER COMPARABLE TERMINOLOGY. THE FORWARD-LOOKING STATEMENTS ARE BASED ON NBPE'S AND/OR THE INVESTMENT MANAGER'S BELIEFS, ASSUMPTIONS AND EXPECTATIONS OF FUTURE PERFORMANCE AND MARKET DEVELOPMENTS, TAKING INTO ACCOUNT ALL INFORMATION CURRENTLY AVAILABLE AND ARE INTENDED ONLY TO ILLUSTRATE HYPOTHETICAL RESULTS UNDER THOSE BELIEFS, ASSUMPTIONS AND EXPECTATIONS (NOT ALL OF WHICH WILL BE SPECIFIED HEREIN), NOT ALL RELEVANT EVENTS OR CONDITIONS MAY HAVE BEEN CONSIDERED IN DEVELOPING SUCH BELIEFS, ASSUMPTIONS AND EXPECTATIONS. THESE BELIEFS, ASSUMPTIONS, AND EXPECTATIONS CAN CHANGE AS A RESULT OF MANY POSSIBLE EVENTS OR FACTORS, NOT ALL OF WHICH ARE KNOWN OR ARE WITHIN NBPE'S OR THE INVESTMENT MANAGER'S CONTROL, WHICH MIGHT IMPACT NBPE'S BUSINESS, FINANCIAL CONDITION, LIQUIDITY AND RESULTS OF OPERATIONS MAY VARY MATERIALLY FROM THOSE EXPRESSED IN FORWARD-LOOKING STATEMENTS.